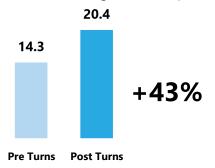
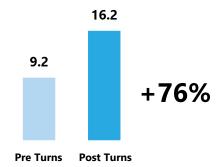
Grow 1/Legacy 7/1/2023 - 7/30/2024

# **Child Equity**

LENA Grow is designed to encourage more equitable talk environments. Two segments of children measure this impact:



Children who started out experiencing less talk than their peers in the same classroom (in the bottom third) had an average increase of +6.1 turns per hour.



Children who started out experiencing less talk than the national median of 15 turns per hour had an average increase of +7 turns per hour.

# **Teachers**

At the end of a 5-week sequence, teachers complete a survey reporting on the impact of the LENA Grow program.



Recommend LENA Grow to other teachers (n=423)



Now feel **more confident** in teaching abilities (n=423)



Increased overall **job satisfaction**(n=422)



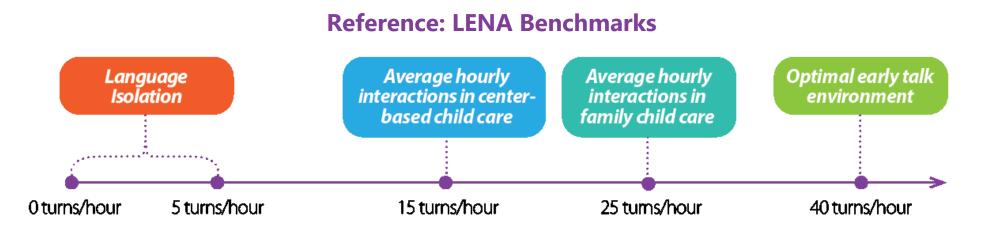
Increased **communication with families**(n=423)



Saw changes in **children's language development** (n=422)

Grow 1/Legacy 7/1/2023 - 7/30/2024

# By the Numbers Conversational Turns 24.6 27.2 4035 713 464 Children Teachers Classroom Groups All Children Conversational Turns 24.6 27.2 Pre Post Average increase of +2.6 Turns per hour.



These conversational turns benchmarks are derived from the baseline LENA data of more than 15,000 children across more than 2,000 classrooms worldwide. Publicly funded, privately funded, center-based, and family child care sites are all represented within the sample, as are all 10 Head Start regions. Further information can be found at lena.org/research.

Grow 1/Legacy 7/1/2023 - 7/30/2024

# **Child Impact Statistics**

### **Conversational Turn per Hour**

Impact Segment	Sample Size	Pre Mean	Post Mean	Mean Δ	Percent Δ	Cohen's d*	Effect Size
All Participants	3358	24.6	27.2	2.6	11	0.2	small
Bottom Third of Room	969	14.3	20.4	6.1	43	0.6	medium
Low Talk (<15 Turns)	1094	9.2	16.2	7	76	1.9	large

<sup>\*</sup>Cohen's d is a commonly used measurement of the standardized mean difference, and is used here to determine effect size. Cohen's d Effect size key: d of less than 0.5 is "small;" d of 0.5 to 0.8 is "medium;" d of 0.8 or greater = "large."

# **About LENA Grow**

### What is LENA Grow?

- Evidence-based, job-embedded professional development program for early childhood educators.
- Helps educators truly connect with every child in their care.
- Measurably and sustainably increases conversational turns.

### What are conversational turns?

- Back-and-forth talk between a child and an adult.
- LENA's unique technology counts the conversational turns each child experiences across the day.

### What do these results mean?

- Increasing conversational turns is shown to boost children's language, literacy, and social emotional development while improving both teacher satisfaction and classroom quality.
- Up to 40 conversational turns per hour, each increase of two turns per hour is associated with a one-point increase in Full Scale IQ.

# **Report Population**

## **Classroom Groups**

Must complete 5 LENA Days to meet impact criteria.

Impact Criteria	Legacy	Grow 1
Meets	0	453
Does Not Meet	0	11
Total	0	464

### Children

Must complete 3 LENA Days to meet impact criteria.

Impact Criteria	Legacy	Grow 1
Meets	0	3358
Does Not Meet	0	677
Total	0	4035

### **Teachers**

Must complete 5 weeks of LENA coaching to certify.

Certification Criteria	Grow 1
Meets	667
Does Not Meet	46
Total	713