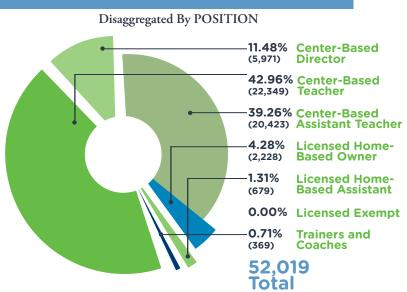


Ohio Child Care Resource and Referral Association proudly highlights the 2023 (January 1, 2023 through December 31, 2023) early childhood and school-age workforce statistics for the "Workforce Behind The Workforce" powered by the Ohio Professional Registry (OPR).

1 ACTIVE Registry Users in Direct Care = TOTAL WORKFORCE SIZE



Program Type*

73.00% (5,440) Licensed Home-Based 27.00% (1,988)

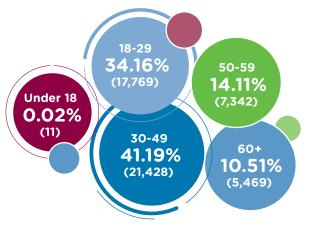
License Exempt FCC

*If your state uses different program type terminology, please classify using these titles to the best of your ability.

2 GENDER

Females	91.92%	(47,818)
Males	4.45%	(2,313)
Non-Binary	0.33%	(172)
Choose not to report	3.30%	(1,716)

3 AGE



This report is being generated through the power of the Ohio Professional Registry (OPR) and provided to you through OCCRRA. OPR is Ohio's workforce registry information system that promotes individual professional growth and development and houses the state's early learning, development, and children serving professional's training, employment, and credential verifications for licensed child care center employees per the Ohio Administrative Code (OAC) Section 5101:2-12: Licensing of Child Care Centers. As a result of supporting 150,000+ professionals in the OPR, the vastness and accuracy of the data continues to inform many of the investments in Ohio's early childhood, school-age, and children and youth ecosystem.

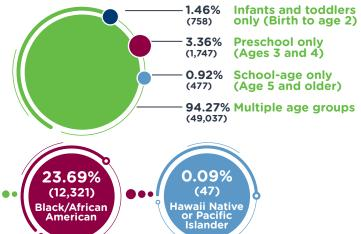
0.20%

(106)

American ndian/Alaska

Native

4 WORKFORCE BY AGES SERVED





5 RACE



1.31%

(683)

Asian







6A EDUCATION - Highest Educational Attainment*

56.00% High School
(29,132) Diploma

0.62% Some College
(324) Credits

6.56% Any Associate

Degree

5.48% ECE Associate
(2,852) Degree or Equivalent
10.08% Any Bachelors
(5,241) Degree

(3,946) higher) Degree

1.30% ECE Master's Degree
(678) (or higher) or
Equivalent

Any Master's (or

12.37% ECE Bachelors or (6,434) Equivalent

6B CREDENTIAL

Any ECE Credential



(3,412)


10.51% (5,469) CDA specific credential (include regardless of expiration date)




10.11% (5,257)

7.59%

7 EXPERIENCE



8 COMPENSATION



9 FULL-TIME EMPLOYMENT





^{*}For this section only, you may change column titles if necessary to reflect how your state records education and specialization. If column titles are changed, please provide a brief footnote below describing your state's categorizations.