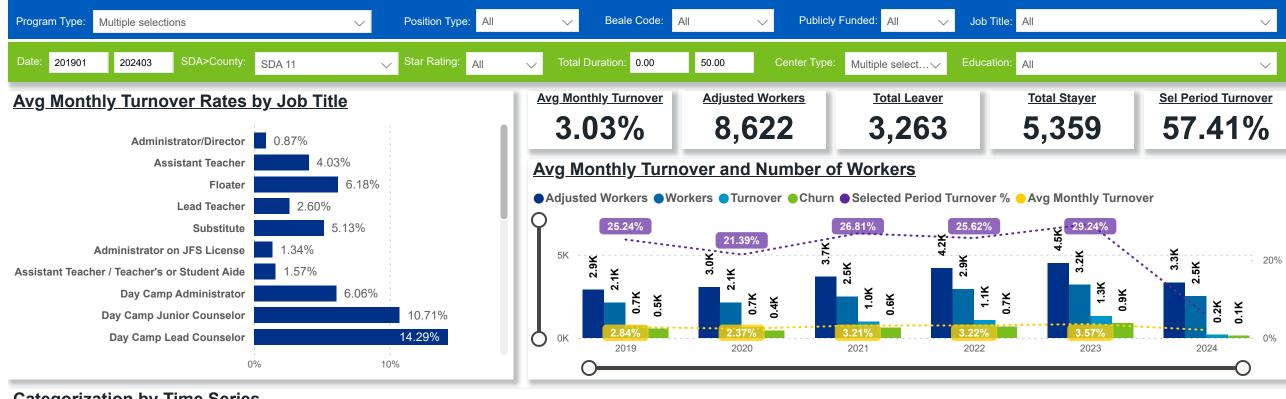


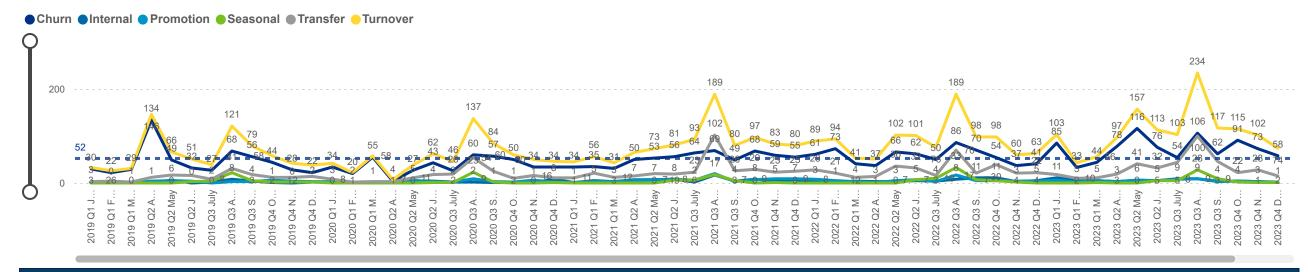


#### Workforce and Program Analysis Platform (WPAP): TIMELINE - TURNOVER

Created Date: 4/17/2024



#### **Categorization by Time Series**



2019

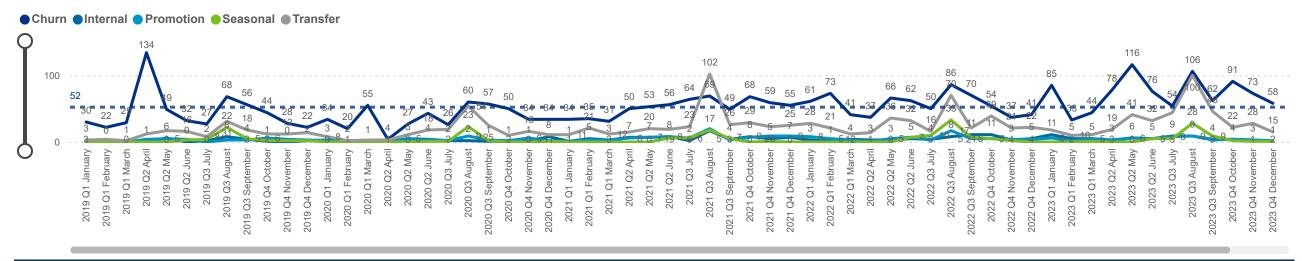
100%

2020

2021

#### **Categorization by Time Series**

0%



50%

2022

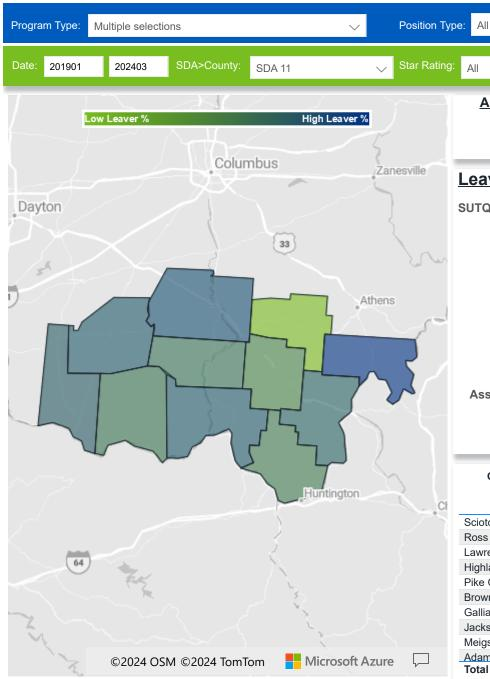
2023

2024



### Workforce and Program Analysis Platform (WPAP): MAP

Created Date: 4/17/2024



8,622

3,263

5,359

Job Title: All

Education: All

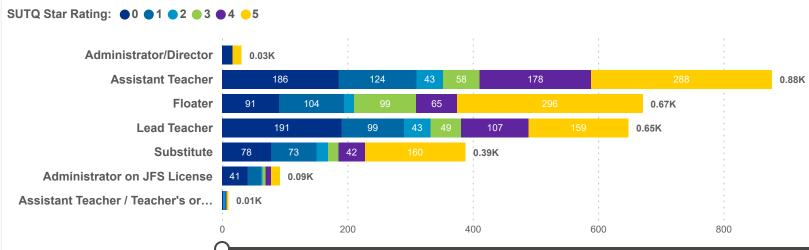
37.85%

**SELECTED PERIOD CHURN %** 

#### **Leaver by Job Title and Star Rating**

Total Duration: 0.00

Beale Code: All



Publicly Funded: All

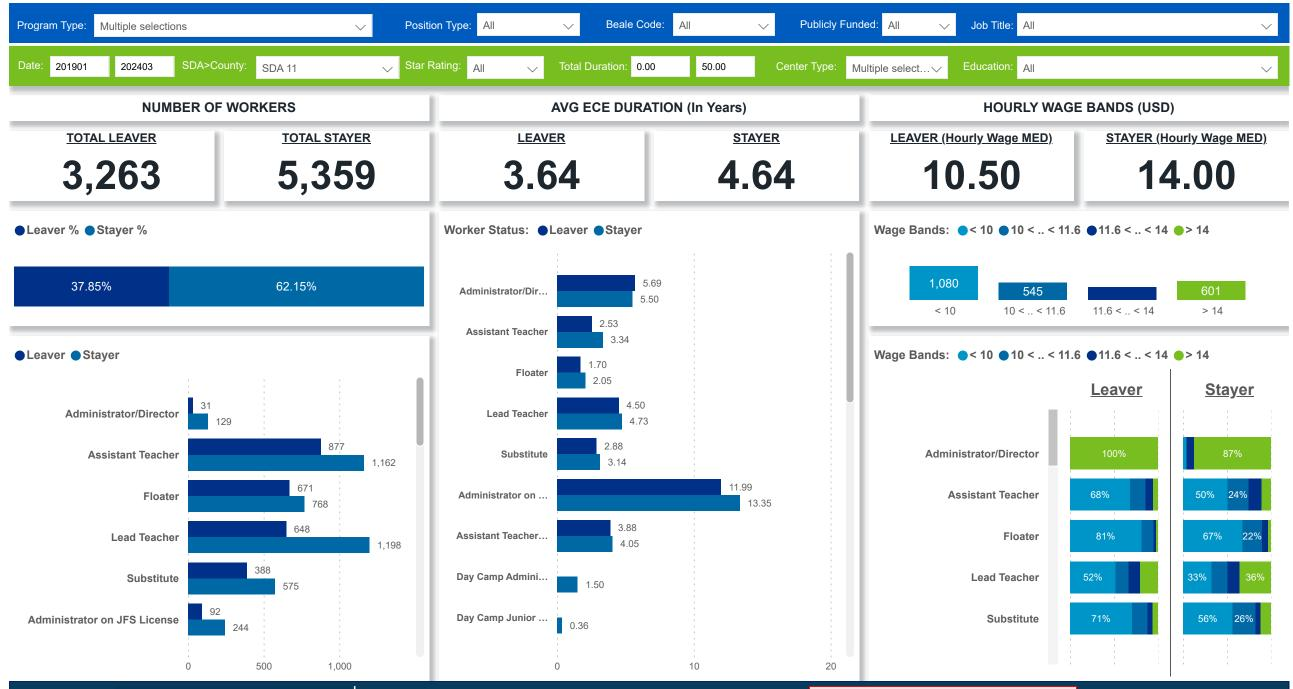
Multiple select...∨

County	Adjusted Workers	Workers	Workers %	Total Leaver	Total Stayer	Selected Period Churn %	Stayer %	Avg Monthly Churn	Selected Period Turnover %	Avg Monthly Turnover	Workload Median	Star Rating Mean
Scioto OH	2,116	1,157	22.11%	844	1,272	39.89%	60.11%	2.60%	65.03%	4.20%	3.00	4.14
Ross OH	1,502	927	17.71%	615	887	40.95%	59.05%	2.50%	60.19%	3.67%	5.63	3.82
Lawrence OH	1,196	799	15.27%	411	785	34.36%	65.64%	1.53%	55.27%	2.44%	4.53	4.51
Highland OH	676	456	8.71%	266	410	39.35%	60.65%	1.90%	58.28%	2.79%	3.52	4.66
Pike OH	702	344	6.57%	246	456	35.04%	64.96%	1.99%	62.82%	3.57%	4.36	3.97
Brown OH	616	371	7.09%	238	378	38.64%	61.36%	1.89%	54.87%	2.65%	4.86	3.41
Gallia OH	598	448	8.56%	224	374	37.46%	62.54%	1.9 <mark>5</mark> %	47.66%	2.47%	7.67	4.01
Jackson OH	572	438	8.37%	185	387	32.34%	67.66%	1.31%	42.31%	1.67%	6.60	3.95
Meigs OH	233	162	3.10%	107	126	45.92%	54.08%	2.25%	57.08%	2.80%	6.00	3.60
Adams OH	281	184	3.52%	97	184	34.52%	65.48%	1.68%	48.40%	2.24%	5.80	3.12
Total	8,622	5,233	100.00%	3,263	5,359	37.85%	62.15%	2.01%	57.41%	3.03%	4.71	4.04





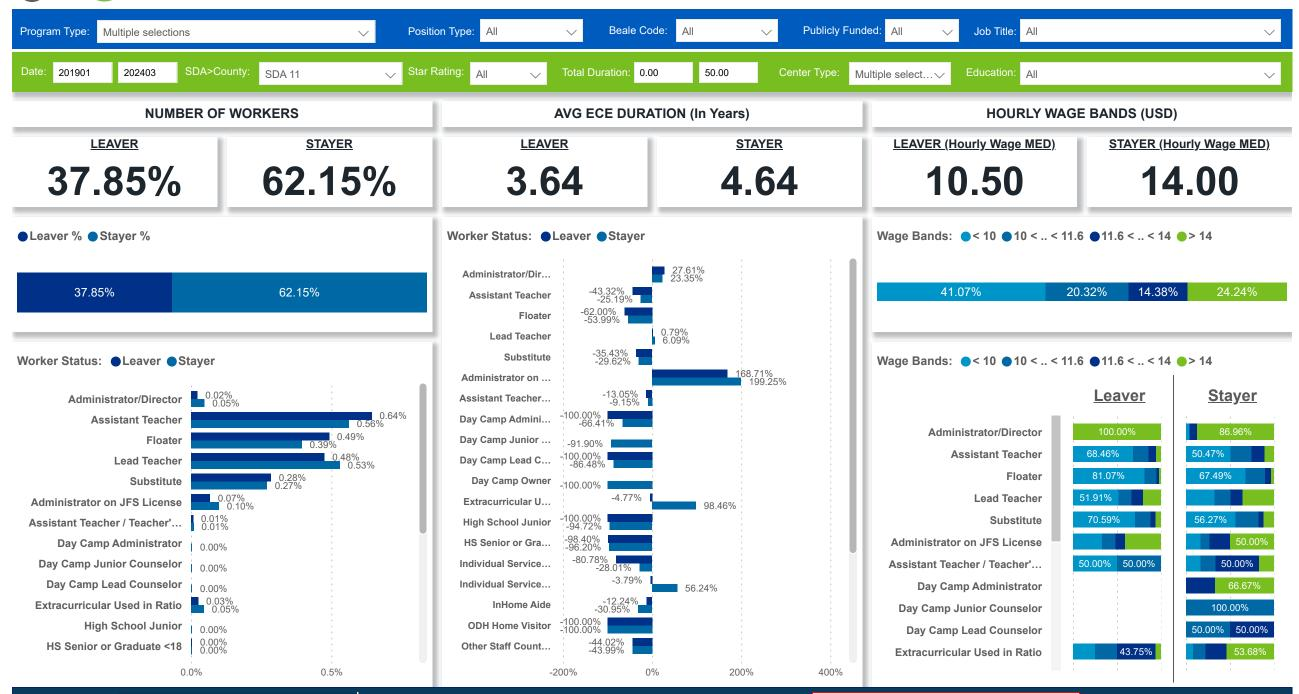
### Workforce and Program Analysis Platform (WPAP): JOBS & EMPLOYEES - NOMINAL







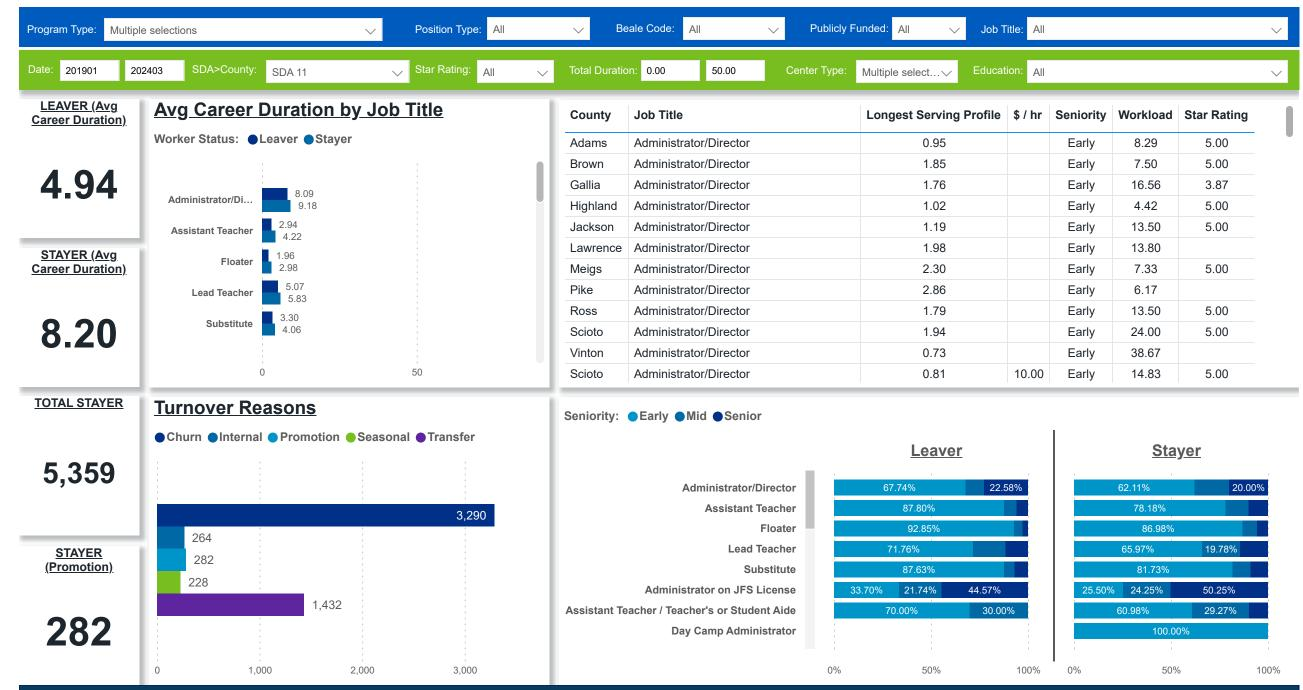
### Workforce and Program Analysis Platform (WPAP): JOBS & EMPLOYEES - PERCENT







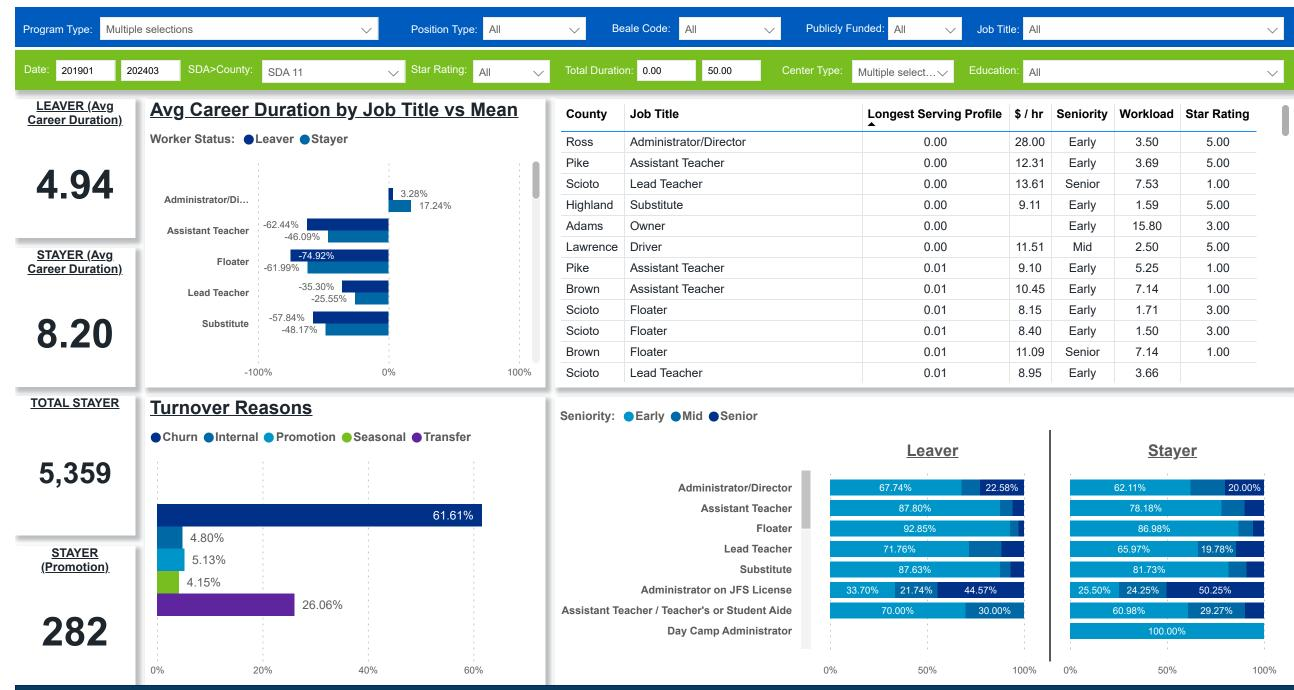
## Workforce and Program Analysis Platform (WPAP): CAREER PROGRESSION & SENIORITY - NOMINAL



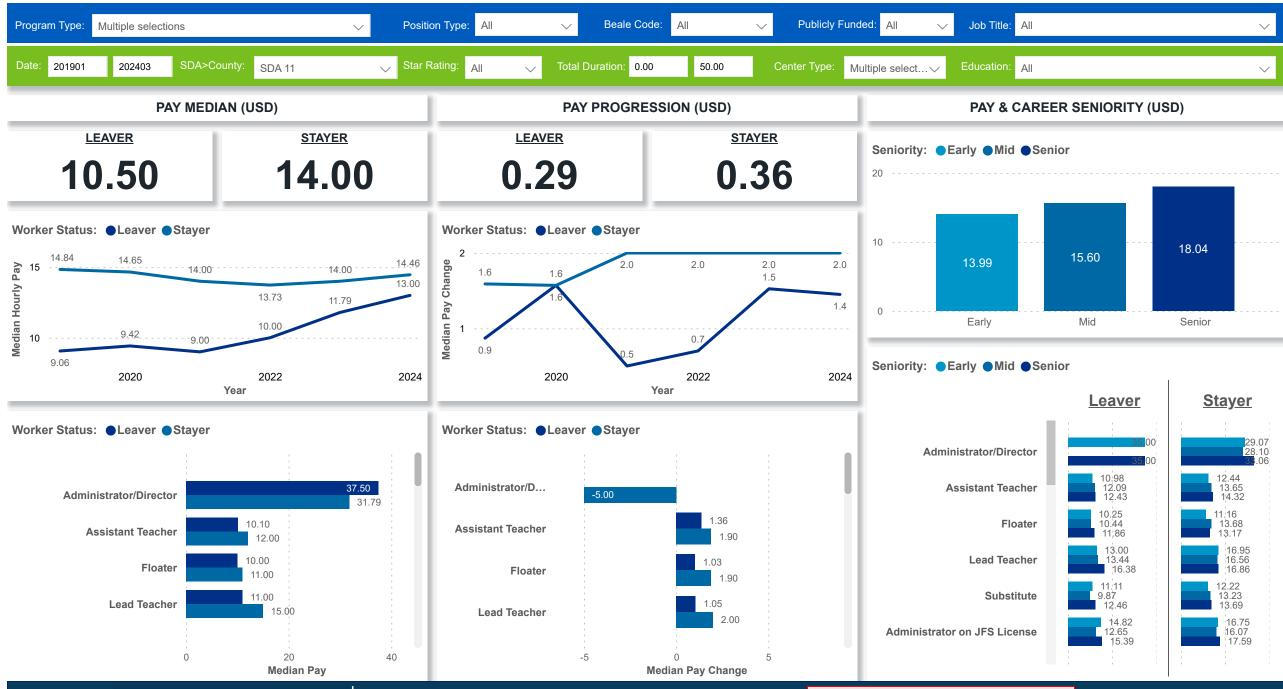




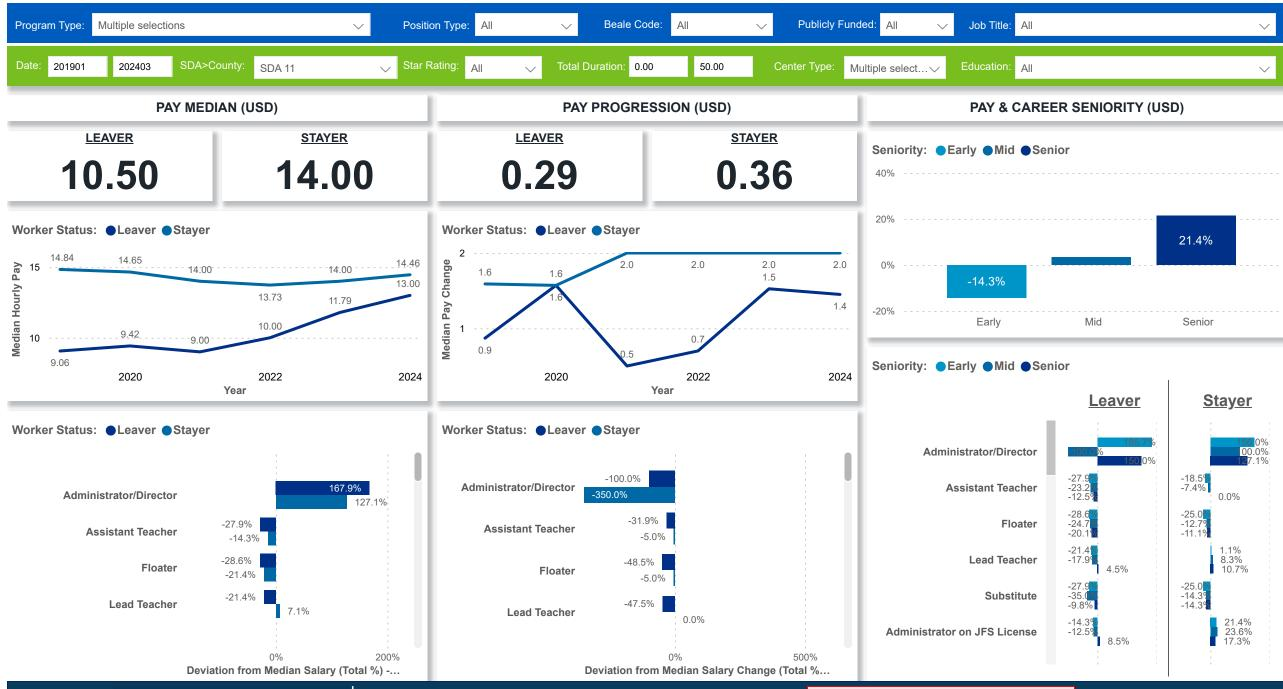
## Workforce and Program Analysis Platform (WPAP): CAREER PROGRESSION & SENIORITY - PERCENT



### Workforce and Program Analysis Platform (WPAP): COMPENSATION - NOMINAL



#### Workforce and Program Analysis Platform (WPAP): COMPENSATION - PERCENT







# Workforce and Program Analysis Platform (WPAP): WORKPLACE CHARACTERISTICS - NOMINAL







# Workforce and Program Analysis Platform (WPAP): WORKPLACE CHARACTERISTICS - PERCENT





## Workforce and Program Analysis Platform (WPAP): COMPENSATION - NOMINAL - MEAN (Average)

